El Paso Community College District 2022 Redistricting



Committee Recommendation

BICKERSTAFF HEATH DELGADO ACOSTA LLP

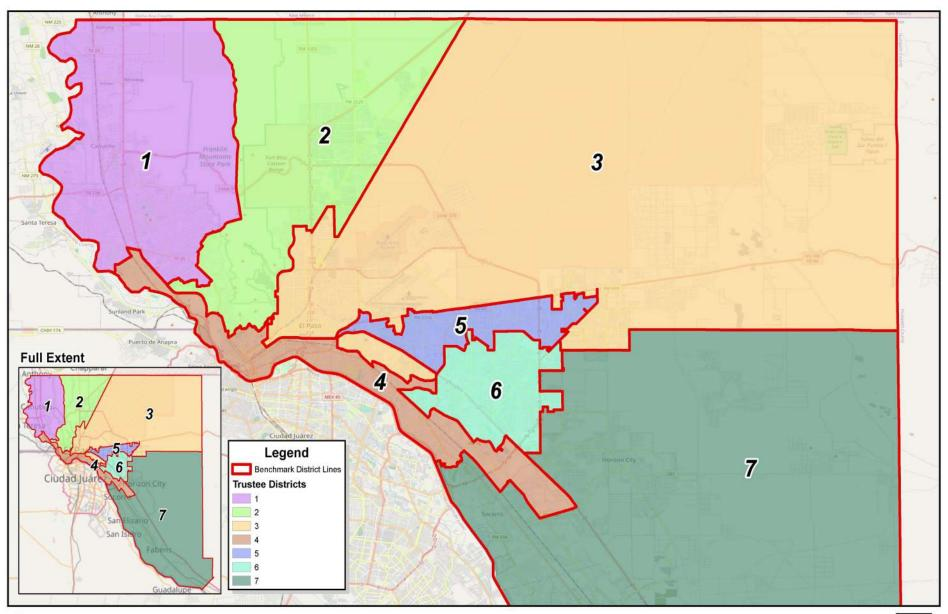
3711 S. MoPac Expressway Building One, Suite 300 Austin, Texas 78746 (512) 472-8021

www.bickerstaff.com

www.votinglaw.com



Current Trustee Districts



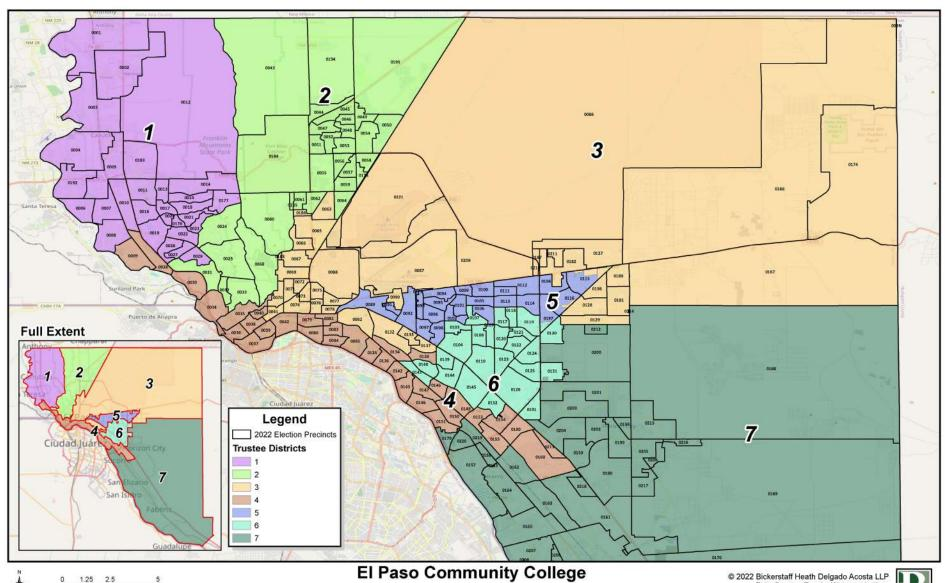




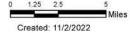
El Paso Community College Trustee Districts - Initial Assessment











El Paso Community College Trustee Districts - Initial Assessment

© 2022 Bickerstaff Heath Delgado Acosta LLP Data Source: Roads, Water and other features obtained from the 2020 Tiger/line files, U.S. Census Bureau



Redistricting One Person - One Vote

- U.S. Constitution single-member districts
 must have approximately equal populations
- Rule of thumb: total deviation < 10%</p>
 - Compare most populous and least populous districts to "ideal"—sized district
 - Add both departures from ideal together



El Paso Community College District Overall Deviation For Current Trustee Districts Using 2020 Census Data

El Paso Community College: Trustee Districts - Initial Assessment



Demographics Report - Summary 2020 Census Total Population

District	Persons	Ideal Size	Deviation	Hispanic % of Total Population	White % of	Non-Hispanic Black % of Total Population	Non-Hispanic Asian % of Total Population	Non-Hispanic Other % of Total Population
1	122,991	123,665	-0.55%	74.69%	19.09%	1.90%	2.26%	2.05%
2	126,097	123,665	1.97%	69.98%	18.32%	6.16%	2.12%	3.42%
3	144,385	123,665	16.75%	77.19%	13.81%	4.36%	1.57%	3.07%
4	104,163	123,665	-15.77%	91.67%	5.80%	1.03%	0.53%	0.97%
5	110,695	123,665	-10.49%	84.70%	9.93%	2.83%	0.91%	1.62%
6	112,993	123,665	-8.63%	88.11%	7.72%	2.09%	0.90%	1.19%
7	144,333	123,665	16.71%	93.53%	4.12%	1.00%	0.28%	1.08%
and the second	Security of Paragraph 11	10		02 C40/	11 250/	2.020/	1 240/	1.000/

TOTAL: 865,657 82.64% 11.35% 2.82% 1.24% 1.96%

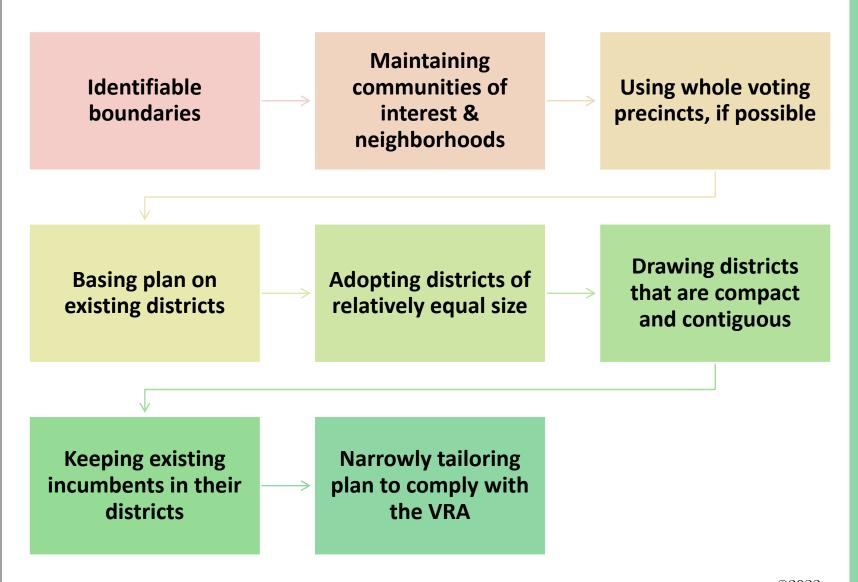
Ideal Size: 865657 / 7 = 123665

Total Population: 865,657

Overall Deviation: 32.52%

Some percentages may be subject to rounding errors.

Adopted Criteria

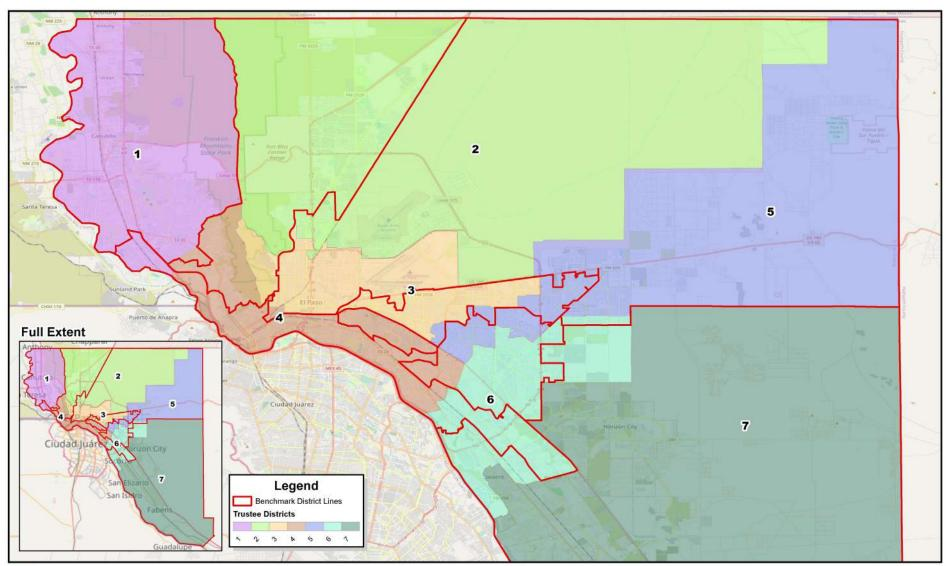


Redistricting Advisory Committee

- Dr. Cynthia Renteria, Chair
- Emma Acosta
- Paul Arciniega
- · Daniel Bueno, Jr.
- Brandon Burt
- Joshua Carter Guerra

- Julian Hita
- Wesley Lawrence
- · Raul Lerma
- Inocente Quintanilla
- George Ybarra

Committee Recommendation Plan







Plan Name: El Paso Community College: Committee Recommendation Bickerstaff



Demographics Report - Summary 2020 Census Total Population

Plan Last Edited on: 10/26/2022 3:09:42 PM

District	Persons	Ideal Size	Deviation	Hispanic % of Total Population	Wnite % of Total	Non-Hispanic Black % of Total Population	Non-Hispanic Asian % of Total Population	Non-Hispanic Other % of Total Population
1	123,329	123,665	-0.27%	74.40%	19.51%	1.83%	2.20%	2.05%
2	123,104	123,665	-0.45%	66.99%	19.58%	7.05%	2.19%	4.20%
3	124,905	123,665	1.00%	81.70%	12.03%	3.07%	1.16%	2.05%
4	124,353	123,665	0.56%	87.98%	8.24%	1.51%	1.05%	1.22%
5	122,977	123,665	-0.56%	83.14%	10.38%	3.49%	1.06%	1.94%
6	124,258	123,665	0.48%	90.62%	5.48%	1.88%	0.73%	1.29%
7	122,731	123,665	-0.76%	93.56%	4.24%	0.94%	0.27%	0.99%
	Contract Con			03.640/	44 350/	2.030/	4 3 40/	1.000/

TOTAL: 865,657 82.64% 11.35% 2.82% 1.24% 1.96%

Ideal Size: 865,657 / 7 = 123,665

Total Population: 865,657

Overall Deviation: 1.76%

Some percentages may be subject to rounding errors.

Plan Name: El Paso Community College: Committee Recommendation

Demographics Report - Summary 2020 Census Voting Age Population

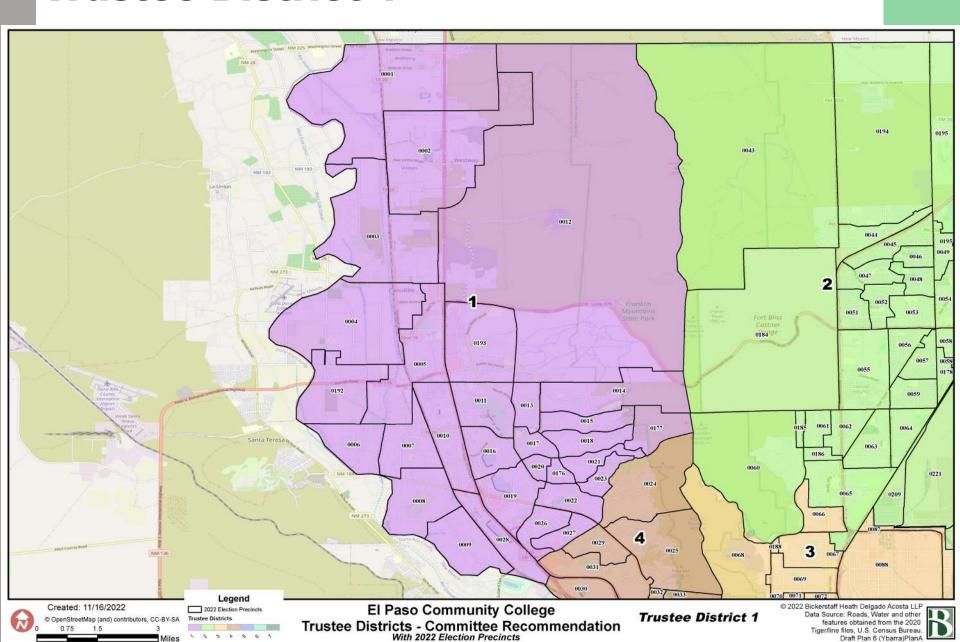
Plan Last Edited on: 10/26/2022 3:09:42 PM

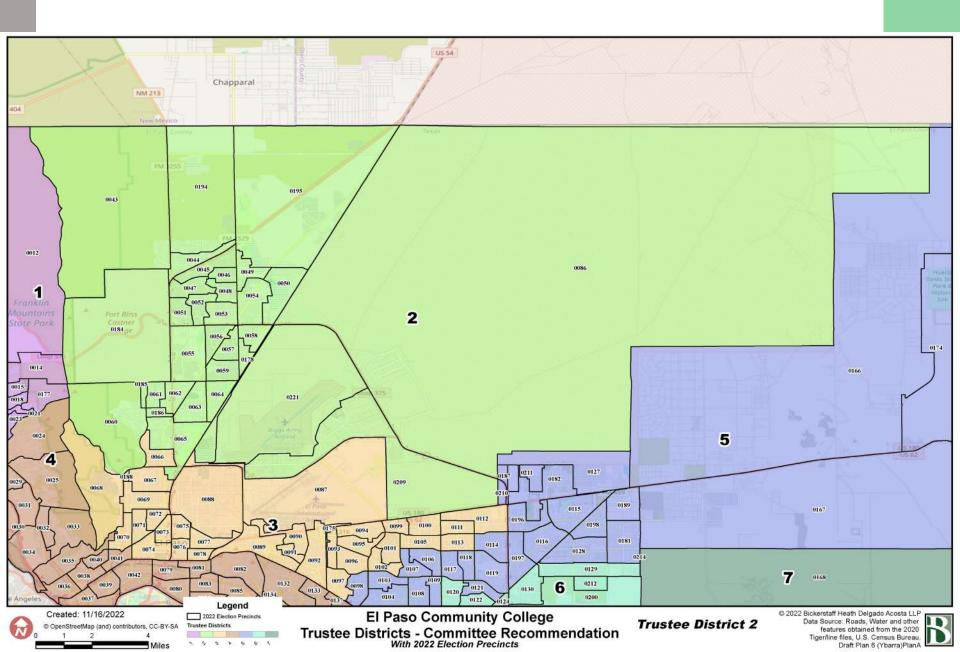


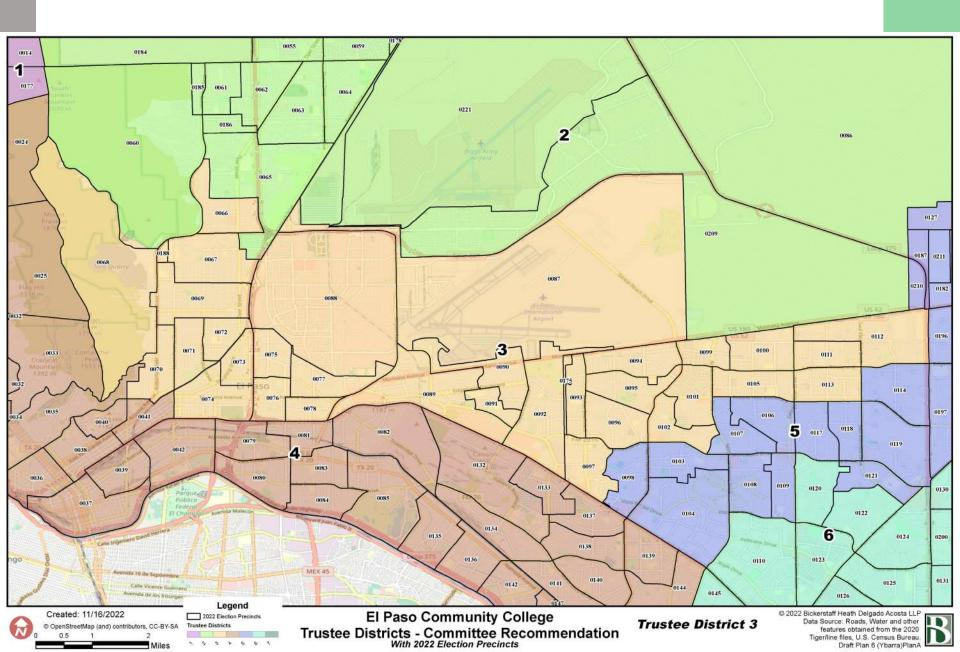
District	Total VAP*	Hispanic % of Total VAP	Non-Hispanic Anglo % of Total VAP	Non-Hispanic Black % of Total VAP	Non-Hispanic Asian % of Total VAP	Non-Hispanic Other % of Total VAP
		or rotal var				
1	93,464	72.36%	21.57%	1.86%	2.30%	1.92%
2	90,802	64.07%	22.09%	7.41%	2.56%	3.88%
3	97,399	80.90%	12.76%	3.13%	1.31%	1.90%
4	97,764	86.94%	9.21%	1.63%	1.16%	1.05%
5	89,232	81.75%	11.70%	3.65%	1.22%	1.68%
6	91,461	90.31%	5.81%	1.92%	0.77%	1.19%
7	84,840	93.12%	4.64%	1.03%	0.30%	0.91%
	644,962	81.27%	12.61%	2.94%	1.38%	1.79%

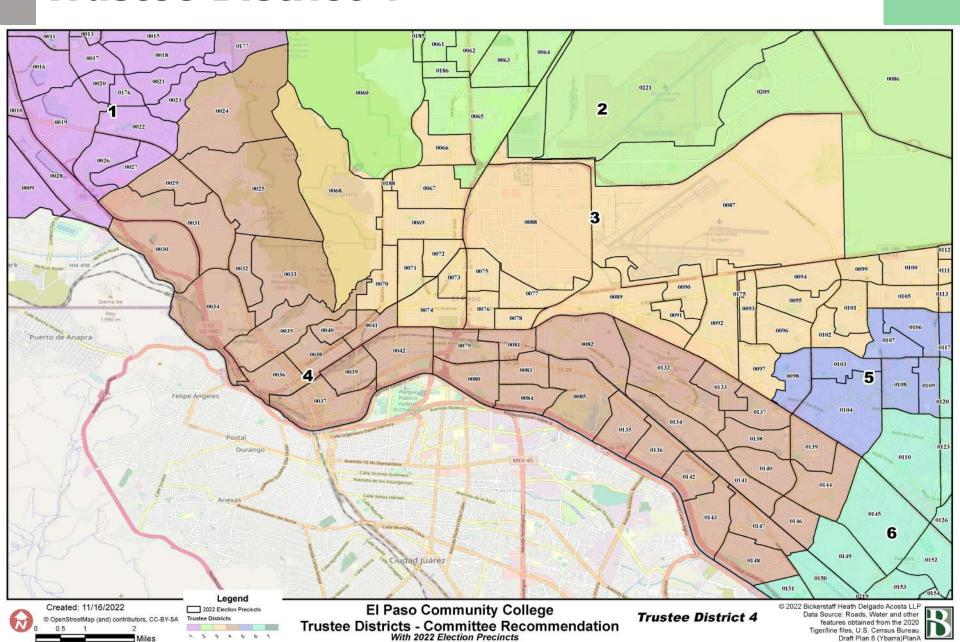
* VAP - Voting Age Population

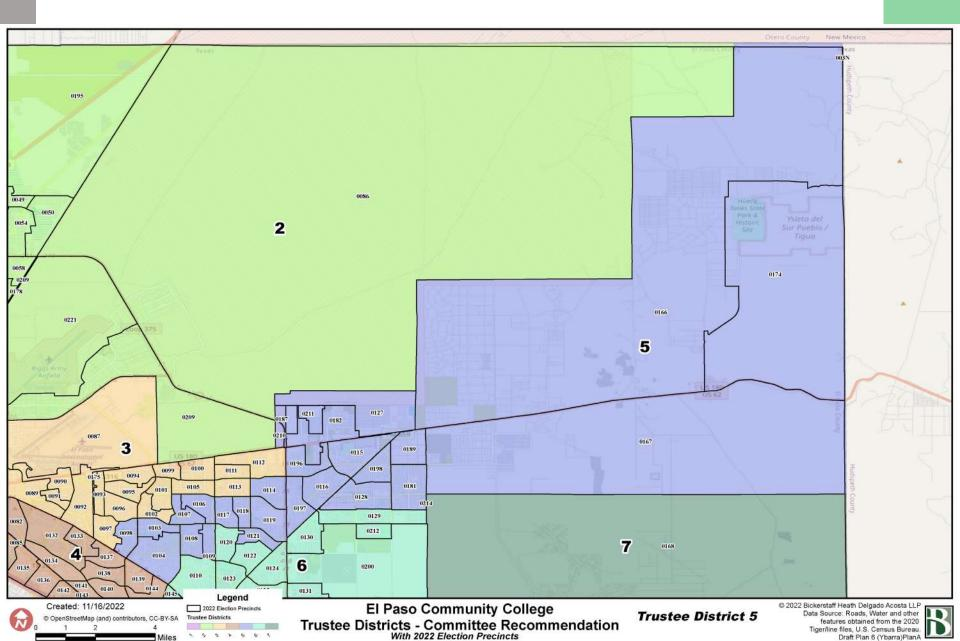
Some percentages may be subject to rounding errors.

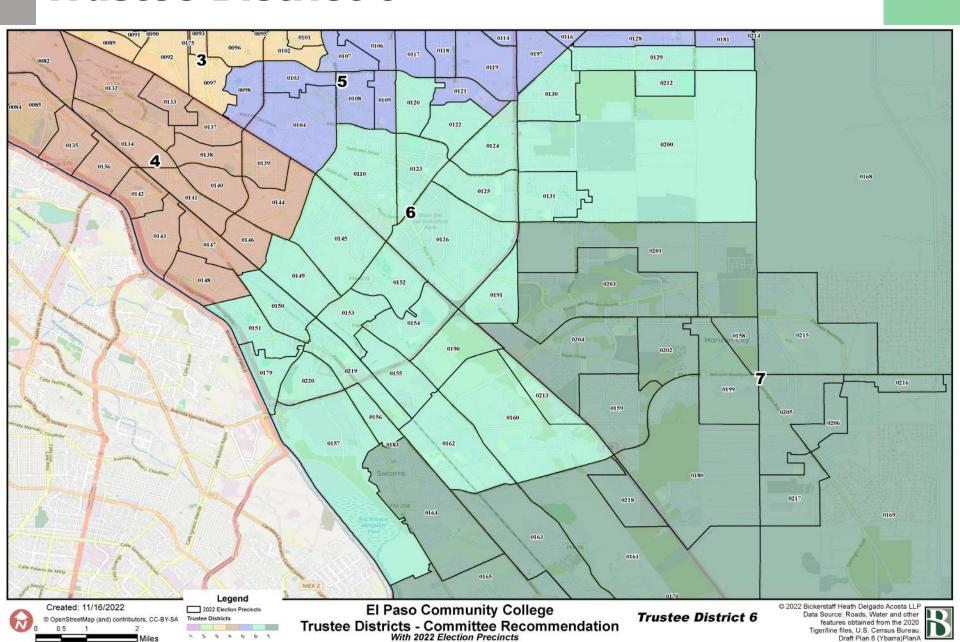


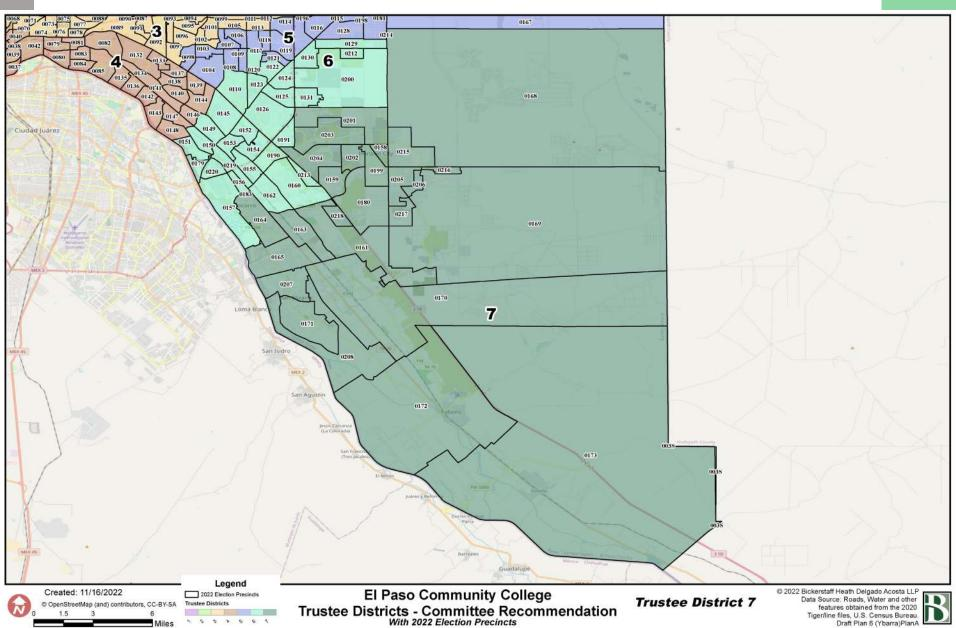












features obtained from the 2020 Tiger/line files, U.S. Census Bureau. Draft Plan 6 (Ybarra)PlanA

El Paso Community College District 2022 Redistricting



Committee Recommendation

BICKERSTAFF HEATH DELGADO ACOSTA LLP

3711 S. MoPac Expressway Building One, Suite 300 Austin, Texas 78746 (512) 472-8021

www.bickerstaff.com

www.votinglaw.com

