

ESF / ESF Reporting / HEER - 030160782 - Year Three - General Information

HEER Recipient Reporting Data Collection - Year Three

Submitted: fflore63@epcc.edu - 3/21/2023, 4:49:50 PM

Submitted

Instructions

This data collection form applies to the following HEERF categories authorized under the Coronavirus Aid, Relief, and Economic Security (CARES) Act (HEERF I), the Coronavirus Response and Relief Supplemental Appropriations Act, 2021 (CRRSAA) (HEERF II), and the American Rescue Plan Act of 2021 (ARP) (HEERF III):

- Student Aid (ALN 84.425E) [(a)(1) program fund]
- Institutional Portion (ALN 84.425F) [(a)(1) program fund]
- Historically Black Colleges and Universities (HBCUs) (ALN 84.425J) [(a)(2) program fund]
- American Indian Tribally Controlled Colleges and Universities (TCCUs) (ALN 84.425K) [(a)(2) program fund]
- Minority Serving Institutions (MSIs) (ALN 84.425L) [(a)(2) program fund]
- Strengthening Institutions Program (SIP) (ALN 84.425M) [(a)(2) program fund]
- Fund for the Improvement of Postsecondary Education (FIPSE) (ALN 84.425N) [(a)(3) program fund]
- Proprietary Institutions Grant Funds for Students (ALN 84.425Q) [(a)(4) program fund]
- Supplemental Assistance to Institutions of Higher Education (SAIHE) (ALN 84.425S) [(a)(3) program fund]
- Supplemental Support under American Rescue Plan (SSARP) (ALN 84.425T) [(a)(3) program fund]

The information collected on this form will be reviewed by the U.S. Department of Education to ensure that HEERF grant funds are used in accordance with applicable requirements under the HEERF grant program and will be shared with the public to promote transparency regarding the allocation and uses of funds. Furthermore, the information collected will be analyzed to provide aggregate statistics on institutional uses of HEERF grant funds to address the impacts of COVID-19 on students and institutions. This report should be completed based on all HEERF activities funded from the CARES Act, CRRSAA, and ARP (in the applicable reporting periods. Under 34 CFR 75.720(b), all HEERF grantees must submit a HEERF Annual Report. The failure to timely submit a HEERF Annual Report is a violation of the grantee's Certification and Agreement or Supplemental Agreement and may lead to adverse action.

Annual Reporting



Annual Report	Due Date	Applicable Reporting Period
First Annual Report	Early 2021	March 13, 2020 - December 31, 2020
Second Annual Report	Early 2022	January 1, 2021 - December 31, 2021
Third Annual Report	Early 2023	January 1, 2022 - December 31, 2022
Fourth Annual Report	Early 2024	January 1, 2023 - December 31, 2023

General Information



Institutions must provide complete answers to each question.

a)	Institution Name	DUNS#	UEI (SAM)
	EL PASO COUNTY COMMUNITY COLLEGE DISTRICT	030160782	S8LXMMGHNMG9
b)	Identify the applicable OPEID(s) for this annual report	:	
	OPEID		
	01038700		
c)	Identify the applicable IPEDS unitid(s) for this annual	report:	
	Unitid		
	224642		
d)	For this annual report, please report on these HEERF g	grant PR/Award Numbers:	
	PR/Award Number (Program) / Award Amount		
	P425E203716 (Student Aid) / \$48,497,671		
	PR/Award Number (Program) / Award Amount		
	P425F202840 (Institutional Portion) / \$67,260,652		
	PR/Award Number (Program) / Award Amount		
	P425L200319 (Minority Serving Institutions) / \$6,293,675		
2)	Did you expend all of your HEERF I, II, & III funds	N N	
	available prior to the end of the reporting period,	Yes No	
	making this your final annual report?		
	If your institution did not expend all available HEERF grant funds by the end of reporting period, please respond "YES" indicating that this will be your final an		any HEERF expenditures to report after the curre
N	o validation issues		

Burden Statement

According to the Paperwork Reduction Act of 1995, no persons are required to respond to a collection of information unless such collection displays a valid OMB control number. The valid OMB control number for this information collection is 1840-0850. Public reporting burden for this collection of information is estimated to average 40 hours per response, including time for reviewing instructions, searching existing data sources, gathering and maintaining the data needed, and completing and reviewing the collection of information. Under the PRA, participants are required to respond to this collection to obtain or retain a benefit. If you have any comments concerning the accuracy of the time estimate, suggestions for improving this individual collection, or if you have comments or concerns regarding the status of your individual form, please contact Brian Fu, US. Department of Education, 400 Maryland Avenue, SW, Washington, DC 20202.

Website Policies | API Documentation | Glossary | About the Data | Grantee Help | Data Download

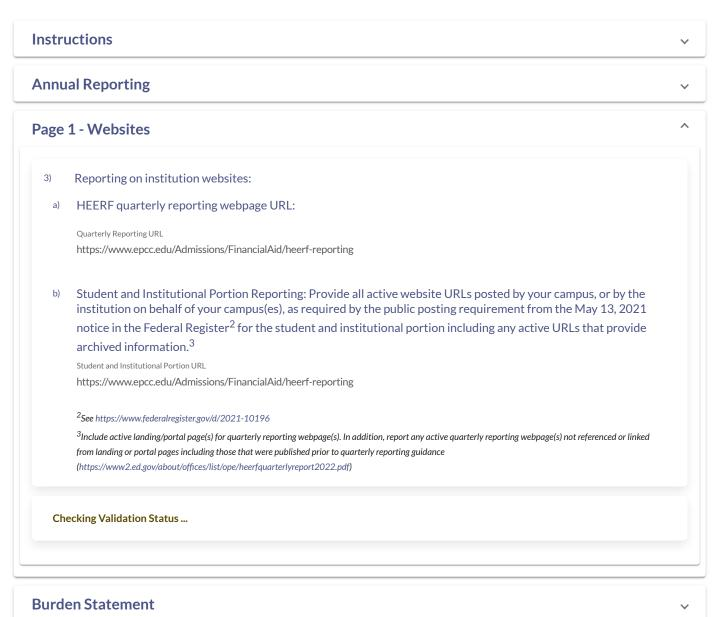


ESF / ESF Reporting / HEER - 030160782 - Year Three - Page 1 - Websites

HEER

Recipient Reporting Data Collection - Year Three

Submitted: fflore63@epcc.edu - 3/21/2023, 4:49:50 PM



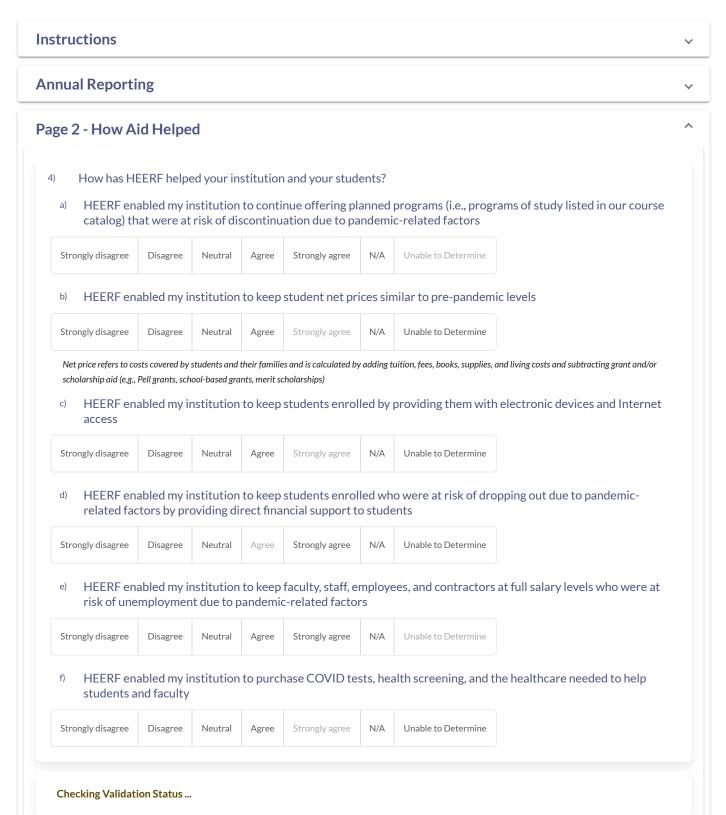
Website Policies | API Documentation | Glossary | About the Data | Grantee Help | Data Download



ESF / ESF Reporting / HEER - 030160782 - Year Three - Page 2 - How Aid Helped

HEER

Recipient Reporting Data Collection - Year Three



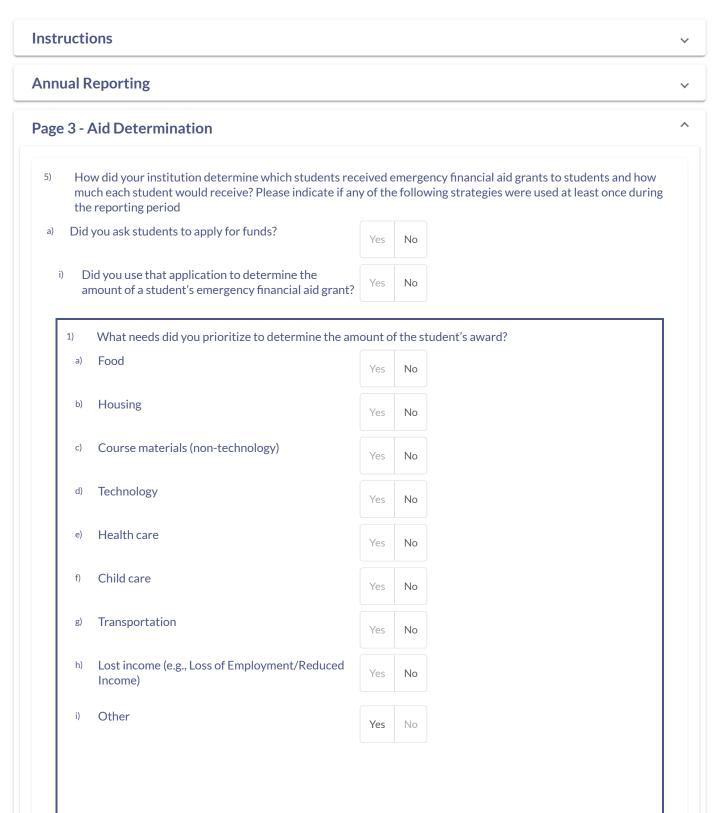


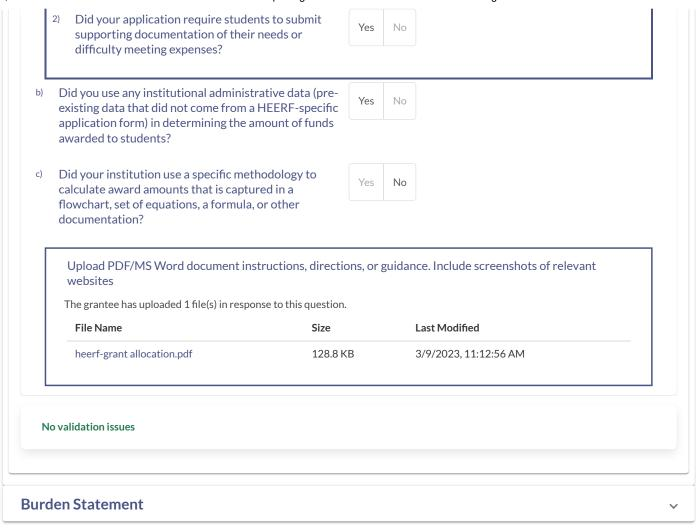


ESF / ESF Reporting / HEER - 030160782 - Year Three - Page 3 - Aid Determination

HEER

Recipient Reporting Data Collection - Year Three

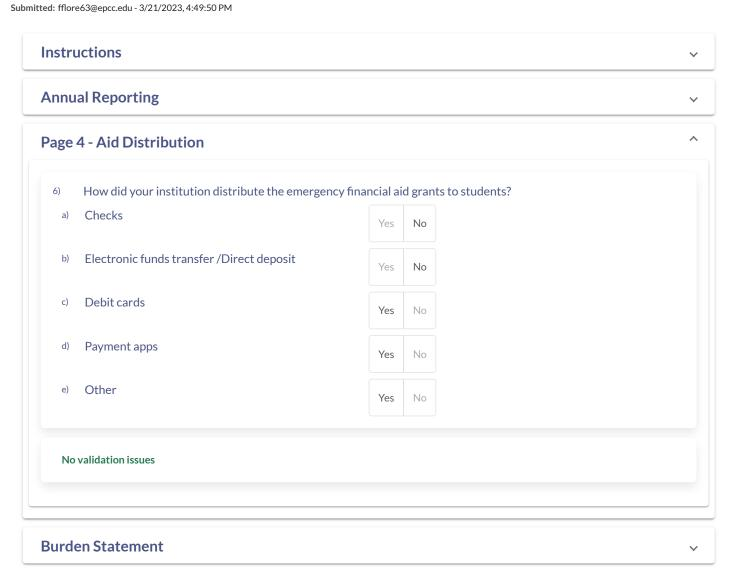






ESF / ESF Reporting / HEER - 030160782 - Year Three - Page 4 - Aid Distribution

HEER
Recipient Reporting Data Collection - Year Three



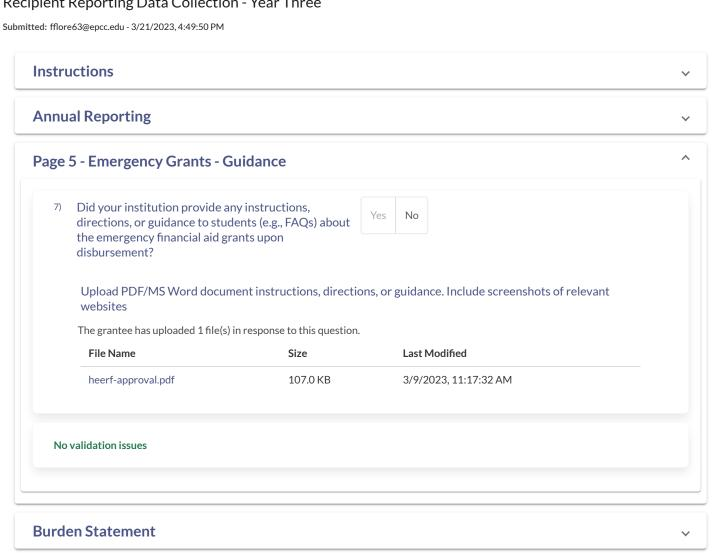
Website Policies | API Documentation | Glossary | About the Data | Grantee Help | Data Download

Submitted



ESF / ESF Reporting / HEER - 030160782 - Year Three - Page 5 - Emergency Grants - Guidance

HEER Recipient Reporting Data Collection - Year Three



Submitted



ESF / ESF Reporting / HEER - 030160782 - Year Three - Page 6 - Emergency Grants - Counts, Student, and Institution Funds

HEER Recipient Reporting Data Collection - Year Three

Submitted: fflore63@epcc.edu - 3/21/2023, 4:49:50 PM



Annual Reporting

Page 6 - Emergency Grants - Counts, Student, and Institution Funds

- What percentage of students received emergency grants and how much did students receive in emergency grants by fund type and student type? **Note:** Institutions must provide complete answers to each question.
- Complete the following table:

When IPEDS definitions apply (categories labeled with "(IPEDS categories)" in the form), use the same category for each student that is used to report to IPEDS. For the second and third annual HEERF reports (reporting on calendar years 2021 and 2022 in early 2022 and early 2023 respectively), if a student is not reported to IPEDS, for example because they are not enrolled for credit in courses that could lead to an award, then report that student under "Students not categorized in IPEDS." In the fourth, and fifth annual HEERF reports "Students not categorized in IPEDS" will no longer be an option in the form and institutions will need to track all of their students (regardless of if they would be included in IPEDS enrollment counts) and categorize them using the IPEDS classification methodology

Emergency Financial Aid Grants Awarded to Students: Report only disbursements related to Emergency Financial Aid Grants including using those grants to satisfy outstanding accounts. Any disbursements unrelated to Emergency Financial Aid Grants should not be included in the reported expenditures

	Undergraduate ₆ full-time ₈ Pell grant recipients ₉	Undergraduate ₆ full-time ₈ Non- Pell grant recipients ₁₀	Undergraduate ₆ part-time Pell grant recipients	Undergraduate ₆ part-time Non- Pell grant recipients	Graduate full- time recipients	Graduate part-time recipients	Other ₇	Total
Number of Students How many students were enrolled? (unduplicated count for the reporting period)	Number 6,044	Number 2,664	Number 6,103	Number 8,633	Number 0	Number 0	Number 0	Total 23,444
Number of HEERF Student Recipients – Emergency Grants to Students (unduplicated) How many students received HEERF emergency financial aid	Number 3,354	Number 1,098	Number 3,178	Number 3,095	Number O	Number 0	Number O	Total 10,725

	Undergraduate ₆ full-time ₈ Pell grant recipients ₉	Undergraduate ₆ full-time ₈ Non- Pell grant recipients ₁₀	Undergraduate ₆ part-time Pell grant recipients	Undergraduate ₆ part-time Non- Pell grant recipients	Graduate full- time recipients	Graduate part-time recipients	Other ₇	Total
grants? (unduplicated across all HEERF sections)								
HEERF (a)(1) Student Aid Portion Amount Disbursed What was the amount disbursed directly to students as Emergency Financial Aid Grants?	Amount \$4,770.513.00	Amount \$ 1,569,955.00	Amount \$ 3,916,330.00	Amount \$ 3,879,160.00	Amount \$ 0.00	Amount \$ 0.00	Amount \$0.00	Total \$14,135,958.00
HEERF (a)(1) Student Aid Portion Amount Disbursed What was the amount of Emergency Financial Aid Grants applied to satisfy student's outstanding account balance upon receiving affirmative written consent from students to do so? If funds were not used for this purpose, report \$0. Include only amounts that benefited students who directly received Emergency Financial Aid Grants.	Amount \$ 0.00	Amount \$ 0.00	Amount \$ 0.00	Amount \$ 0.00	Amount \$ 0.00	Amount \$ 0.00	Amount \$ 0.00	Total \$0.00
HEERF (a)(1) Institutional Portion Amount Disbursed What was the amount disbursed directly to students as Emergency Financial Aid Grants?	Amount \$ 106,487.00	Amount \$ 35,045.00	Amount \$87,420.00	Amount \$ 86,590.00	Amount \$ 0.00	Amount \$ 0.00	Amount \$0.00	Total \$315,542.00
HEERF (a)(1) Institutional Portion Amount Disbursed What was the amount of Emergency Financial Aid Grants applied to satisfy student's outstanding account balances upon receiving affirmative written consent from students to do so? If funds were not used	\$ 0.00	Amount \$ 0.00	Amount \$ 0.00	Amount \$0.00	Amount \$ 0.00	Amount \$ 0.00	Amount \$0.00	Total \$0.00

	Undergraduate ₆ full-time ₈ Pell grant recipients ₉	Undergraduate ₆ full-time ₈ Non- Pell grant recipients ₁₀	Undergraduate ₆ part-time Pell grant recipients	Undergraduate ₆ part-time Non- Pell grant recipients	Graduate full- time recipients	Graduate part-time recipients	Other ₇	Total
for this purpose, report \$0.								
Include only amounts that								
benefited students who directly								
received Emergency Financial								
Aid Grants.								
If funds were used to discharge account								
balances as lost revenue using institutional								
funds without affirmative written consent, do								
not report here, report in 9b as unpaid student								
accounts receivable or other student account								
debts.								

⁶For students in both undergraduate and graduate categories, classify as a graduate student.

No validation issues

Burden Statement

Website Policies | API Documentation | Glossary | About the Data | Grantee Help | Data Download

 $^{^{7}} Students\ that\ are\ not\ considered\ undergraduate\ or\ graduate\ students, for\ example,\ non-credit\ students.$

⁸For students who had multiple enrollment intensities, classify as full-time.

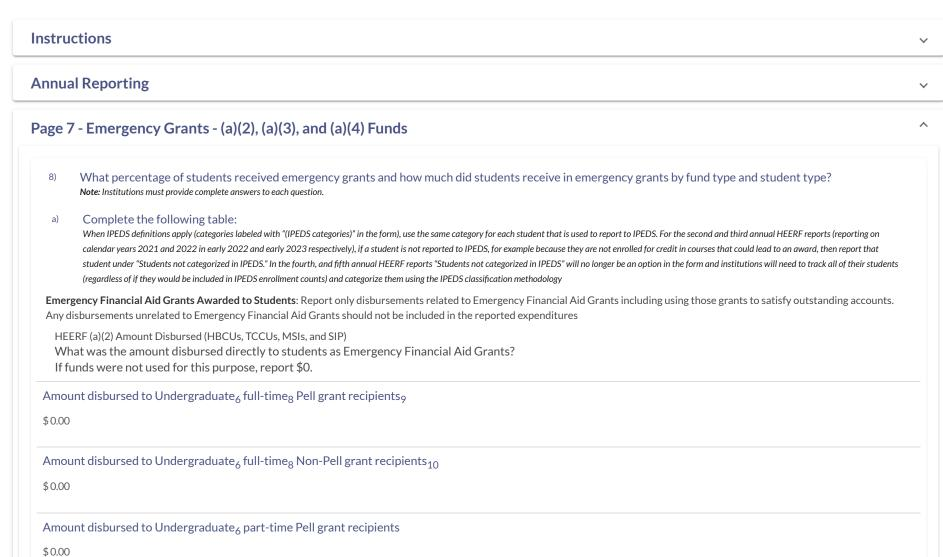
⁹Designate the student as a Pell grant recipient if the student was a Pell grant recipient at any time within the applicable reporting period.

¹⁰Includes non-FAFSA filers.

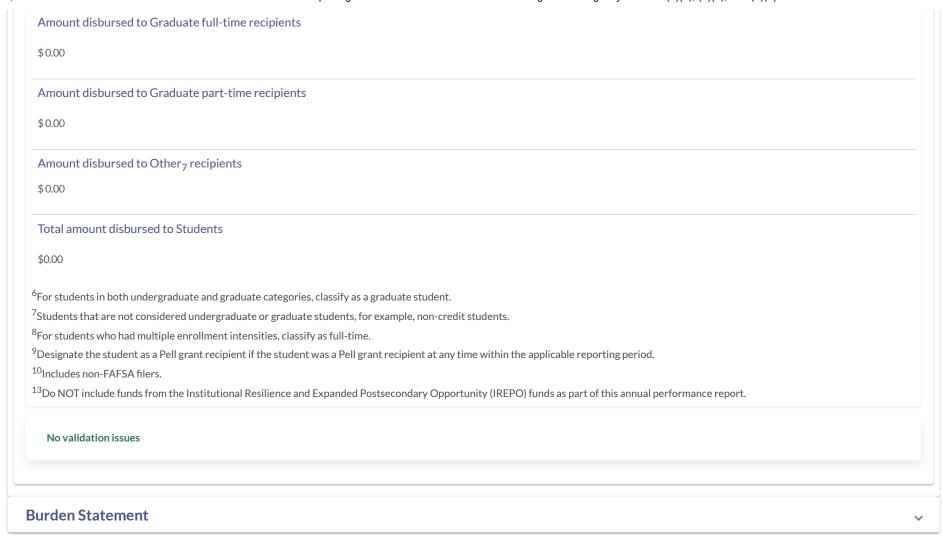


ESF / ESF Reporting / HEER - 030160782 - Year Three - Page 7 - Emergency Grants - (a)(2), (a)(3), and (a)(4) Funds

HFFR Recipient Reporting Data Collection - Year Three



Amount disbursed to Undergraduate 6 part-time Non-Pell grant recipients
\$0.00
Amount disbursed to Graduate full-time recipients
\$0.00
Amount disbursed to Graduate part-time recipients
\$0.00
Amount disbursed to Other ₇ recipients
\$0.00
Total amount disbursed to Students
\$0.00
What was the amount of Emergency Financial Aid Grants applied to satisfy student's outstanding account balances upon receiving affirmative written consent from students to do so? If funds were not used for this purpose, report \$0. Include only amounts that benefited students who directly received Emergency Financial Aid Grants. If funds were used to discharge account balances as lost revenue using institutional funds without affirmative written consent, do not report here, report in 9b as unpaid student accounts receivable or other student account debts.
Amount disbursed to Undergraduate ₆ full-time ₈ Pell grant recipients ₉
\$0.00
Amount disbursed to Undergraduate 6 full-time 8 Non-Pell grant recipients 10
\$0.00
Amount disbursed to Undergraduate ₆ part-time Pell grant recipients
\$0.00
Amount disbursed to Undergraduate ₆ part-time Non-Pell grant recipients
\$0.00





ESF / ESF Reporting / HEER - 030160782 - Year Three - Page 8 - Emergency Grants - Min/Max, Calculated Totals, and Averages

HEER
Recipient Reporting Data Collection - Year Three

Submitted: fflore63@epcc.edu - 3/21/2023, 4:49:50 PM

Instructions **Annual Reporting** Page 8 - Emergency Grants - Min/Max, Calculated Totals, and Averages What percentage of students received emergency grants and how much did students receive in emergency grants by fund type and student type? 8) **Note:** Institutions must provide complete answers to each question. Complete the following table: When IPEDS definitions apply (categories labeled with "(IPEDS categories)" in the form), use the same category for each student that is used to report to IPEDS. For the second and third annual HEERF reports (reporting on calendar years 2021 and 2022 in early 2022 and early 2023 respectively), if a student is not reported to IPEDS, for example because they are not enrolled for credit in courses that could lead to an award, then report that student under "Students not categorized in IPEDS." In the third, fourth, and fifth annual HEERF reports "Students not categorized in IPEDS" will no longer be an option in the form and institutions will need to track all of their students (regardless of if they would be included in IPEDS enrollment counts) and categorize them using the IPEDS classification methodology Emergency Financial Aid Grants Awarded to Students: Report only disbursements related to Emergency Financial Aid Grants including using those grants to satisfy outstanding accounts. Any disbursements unrelated to Emergency Financial Aid Grants should not be included in the reported expenditures Minimum and maximum award Minimum (non-zero amount) combined (combined across HEERF funds) amount awarded to any one student who received any HEERF funds. Amount disbursed to Undergraduate, full-time, Pell grant recipients, \$700.00 Amount disbursed to Undergraduate₆ full-time₈ Non-Pell grant recipients₁₀ \$700.00 Amount disbursed to Undergraduate₆ part-time Pell grant recipients \$700.00

Amount dishursed to Undergraduate, part-time Non-Pell grant recipients

\$700.00
Amount disbursed to Graduate full-time recipients
\$0.00
Amount disbursed to Graduate part-time recipients
\$0.00
Amount disbursed to Other ₇ recipients
\$0.00
Overall Minimum
\$700.00
Minimum and maximum award Maximum combined (combined across HEERF funds) amount awarded to any one student who received any HEERF funds. Amount disbursed to Undergraduate 6 full-time 8 Pell grant recipients 9 \$ 1,500.00
Amount disbursed to Undergraduate 6 full-time 8 Non-Pell grant recipients 10
\$ 1,500.00
Amount disbursed to Undergraduate 6 part-time Pell grant recipients
\$ 1,250.00
Amount disbursed to Undergraduate 6 part-time Non-Pell grant recipients
\$ 1,250.00
Amount disbursed to Graduate full-time recipients
\$0.00
Amount disbursed to Graduate part-time recipients

\$0.00
Amount disbursed to Other ₇ recipients
\$0.00
Overall Maximum
\$1,500.00
HEERF Amount of Grants Disbursed What was the amount of grants disbursed to students through all HEERF funds?
Amount disbursed to Undergraduate ₆ full-time ₈ Pell grant recipients ₉
\$4,877,000.00
Amount disbursed to Undergraduate ₆ full-time ₈ Non-Pell grant recipients ₁₀
\$1,605,000.00
Amount disbursed to Undergraduate 6 part-time Pell grant recipients
\$4,003,750.00
Amount disbursed to Undergraduate 6 part-time Non-Pell grant recipients
\$3,965,750.00
Amount disbursed to Graduate full-time recipients
\$0.00
Amount disbursed to Graduate part-time recipients
\$0.00
Amount disbursed to Other ₇ recipients
\$0.00
Total amount disbursed to Students

\$14,451,500.00 Average HEERF Amount Awarded Among students who received HEERF emergency financial aid grants, what was the average award amount per student? Amount disbursed to Undergraduate full-time Pell grant recipients \$1,454.08 Amount disbursed to Undergraduate₆ full-time₈ Non-Pell grant recipients₁₀ \$1.461.75 Amount disbursed to Undergraduate₆ part-time Pell grant recipients \$1.259.83 Amount disbursed to Undergraduate part-time Non-Pell grant recipients \$1,281.34 Amount disbursed to Graduate full-time recipients Amount disbursed to Graduate part-time recipients Amount disbursed to Other₇ recipients Total amount disbursed to Students \$1.347.46 ⁶For students in both undergraduate and graduate categories, classify as a graduate student. 7 Students that are not considered undergraduate or graduate students, for example, non-credit students. ⁸For students who had multiple enrollment intensities, classify as full-time. ⁹Designate the student as a Pell grant recipient if the student was a Pell grant recipient at any time within the applicable reporting period. ¹⁰Includes non-FAFSA filers.

No validation issues

Burden Statement

Website Policies | API Documentation | Glossary | About the Data | Grantee Help | Data Download

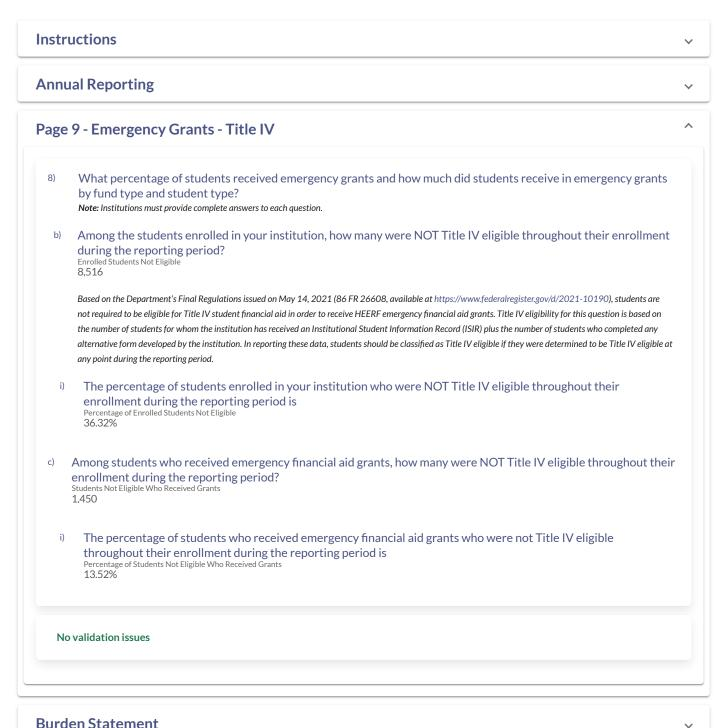


ESF / ESF Reporting / HEER - 030160782 - Year Three - Page 9 - Emergency Grants - Title IV

HEER

Recipient Reporting Data Collection - Year Three

Submitted: fflore63@epcc.edu - 3/21/2023, 4:49:50 PM



Website Policies | API Documentation | Glossary | About the Data | Grantee Help | Data Download



ESF / ESF Reporting / HEER - 030160782 - Year Three - Page 10 - Emergency Grants - Race/Ethnicity

HEER Recipient Reporting Data Collection - Year Three

Submitted: fflore63@epcc.edu - 3/21/2023, 4:49:50 PM

Instructions **Annual Reporting** \wedge Page 10 - Emergency Grants - Race/Ethnicity What percentage of students received emergency grants and how much did students receive in emergency grants by fund type and student type? Note: Institutions must provide complete answers to each question. What number of students were enrolled, what number received emergency grants, and how much grant aid did the students receive by IPEDS race/ethnicity categories? What was the total amount Number of students who of Emergency Financial Aid **Enrolled student count** received at least one Average HEERF Amount Race/Ethnicity (IPEDS categories) Grants disbursed to (unduplicated) **Emergency Financial Aid** Awarded students through all HEERF Grant (unduplicated) funds? Count Number Amount Amount American Indian or Alaska Native 83 36 \$48,000.00 \$1.333.33 Count Number Amount Amount Asian 135 43 \$57.000.00 \$1.325.58 Count Number Amount Amount Black or African American 423 \$268,750.00 \$1,392,49 193 Count Number Amount Amount

9,305

\$12.512.750.00

\$1.344.73

19,936

Hispanic/Latino

What number of students were enrolled, what number received emergency grants, and how much grant aid did the students receive by IPEDS race/ethnicity categories?

Race/Ethnicity (IPEDS categories)	Enrolled student count (unduplicated)	Number of students who received at least one Emergency Financial Aid Grant (unduplicated)	What was the total amount of Emergency Financial Aid Grants disbursed to students through all HEERF funds?	Average HEERF Amount Awarded
Native Hawaiian or Other Pacific	Count	Number	Amount	Amount
Islander	15	8	\$11,500.00	\$1,437.50
White	Count	Number	Amount	Amount
	1.329	561	\$ 764,250.00	\$1,362.30
Two or more races	Count	Number	Amount	Amount
	59	33	\$ 44.250.00	\$1,340.91
Race/ethnicity unknown	Count 1,120	Number 395	Amount \$ 538,250.00	Amount \$1,362.66
Nonresident alien	Count	Number	Amount	Amount
	344	151	\$ 214,750.00	\$1,422.19
Students not categorized in IPEDS	Count O	Number O	Amount \$ 0.00	Amount

No validation issues

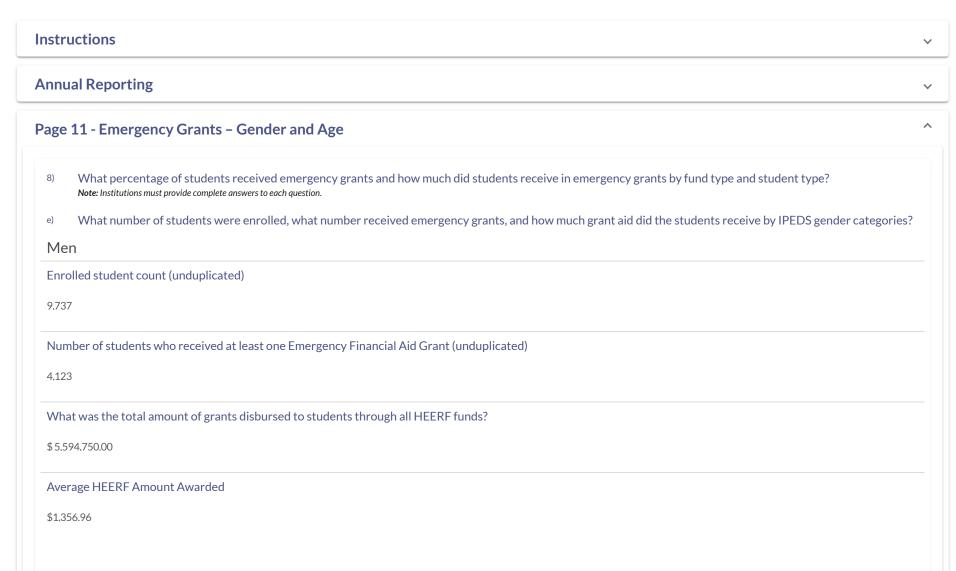
Burden Statement

Website Policies | API Documentation | Glossary | About the Data | Grantee Help | Data Download



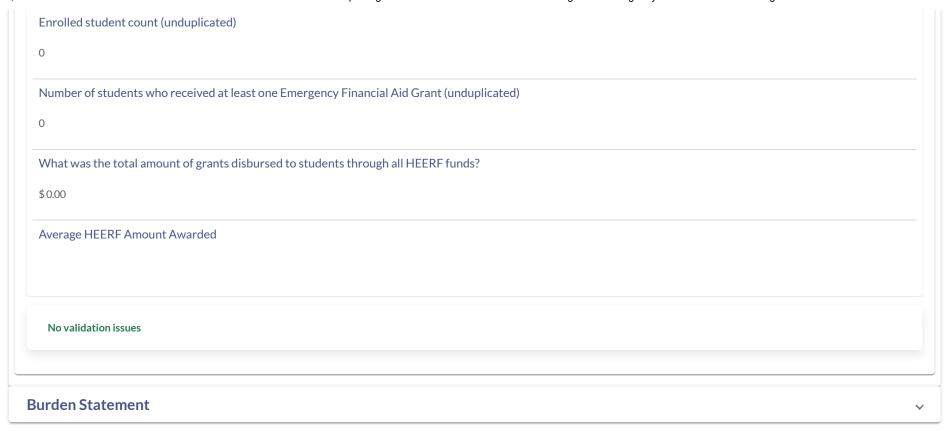
ESF / ESF Reporting / HEER - 030160782 - Year Three - Page 11 - Emergency Grants - Gender and Age

HEER Recipient Reporting Data Collection - Year Three



Women
Enrolled student count (unduplicated)
13,432
Number of students who received at least one Emergency Financial Aid Grant (unduplicated)
6,543
What was the total amount of grants disbursed to students through all HEERF funds?
\$8,776,000.00
Average HEERF Amount Awarded
\$1,341.28
Students not categorized in IPEDS
Enrolled student count (unduplicated)
275
Number of students who received at least one Emergency Financial Aid Grant (unduplicated)
59
What was the total amount of grants disbursed to students through all HEERF funds?
\$80,750.00
Average HEERF Amount Awarded
\$1,368.64
What number of students were enrolled, what number received emergency grants and how much grant aid did the students receive by IPEDS age categories? Institutions should follow IPEDS Fall enrollment guidelines (https://nces.ed.gov/ipeds/use-the-data/survey-components/8/fall-enrollment) for when to capture a student's age. For example, institutions operating on a traditional academic year calendar (semester, trimester, quarter, or 4-1-4) report Fall enrollment as of the institution's official fall reporting date or October 15. Institutions operating on a calendar that differs by program or that enrolls students on a continuous basis (referred to as program reporters) report Fall enrollment as students enrolled any time during the period August 1 and October 31.

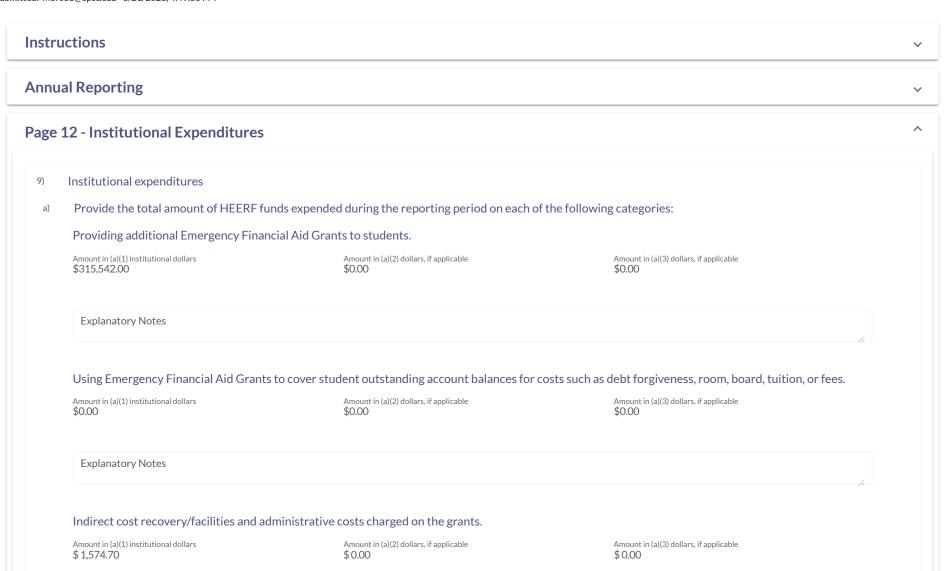
Ages 25 and older
Enrolled student count (unduplicated)
7,447
Number of students who received at least one Emergency Financial Aid Grant (unduplicated)
3,996
What was the total amount of grants disbursed to students through all HEERF funds?
\$5,273,000.00
Average HEERF Amount Awarded
\$1,319.57
Ages 24 and younger
Enrolled student count (unduplicated)
15,997
Number of students who received at least one Emergency Financial Aid Grant (unduplicated)
6,729
What was the total amount of grants disbursed to students through all HEERF funds?
\$ 9,178,500.00
Average HEERF Amount Awarded
\$1,364.02
Age not available in administrative records (e.g., IPEDS, FAFSA, etc.)





ESF / ESF Reporting / HEER - 030160782 - Year Three - Page 12 - Institutional Expenditures

HEER
Recipient Reporting Data Collection - Year Three



Explanatory Notes		
Covering the cost of providing addit	ional technology hardware to students, such as laptop	s or tablets, or covering the added cost of technology fee
Amount in (a)(1) institutional dollars 0.00	Amount in (a)(2) dollars, if applicable \$ 0.00	Amount in (a)(3) dollars, if applicable \$ 0.00
Explanatory Notes		
Providing or subsidizing the costs of	high-speed internet to students or faculty to transition	on to an online environment.
Amount in (a)(1) institutional dollars § 196.885.45	Amount in (a)(2) dollars, if applicable $\$0.00$	Amount in (a)(3) dollars, if applicable $$0.00$
Explanatory Notes		
ubsidizing off-campus housing cost ousing density; paying for hotels or		ng to one student per room; subsidizing housing costs to e isolated; paying travel expenses for students who need
ubsidizing off-campus housing cost ousing density; paying for hotels or eave campus early due to coronavir	other off-campus housing for students who need to b	
subsidizing off-campus housing cost	r other off-campus housing for students who need to bus infections or campus interruptions. Amount in (a)(2) dollars, if applicable	e isolated; paying travel expenses for students who need Amount in (a)(3) dollars, if applicable
ubsidizing off-campus housing cost ousing density; paying for hotels or eave campus early due to coronavir mount in (a)(1) institutional dollars 0.00	r other off-campus housing for students who need to bus infections or campus interruptions. Amount in (a)(2) dollars, if applicable \$0.00	e isolated; paying travel expenses for students who need Amount in (a)(3) dollars, if applicable
ubsidizing off-campus housing cost ousing density; paying for hotels or eave campus early due to coronavir mount in (a)(1) institutional dollars 0.00 Explanatory Notes	r other off-campus housing for students who need to bus infections or campus interruptions. Amount in (a)(2) dollars, if applicable \$0.00	Amount in (a)(3) dollars, if applicable \$ 0.00

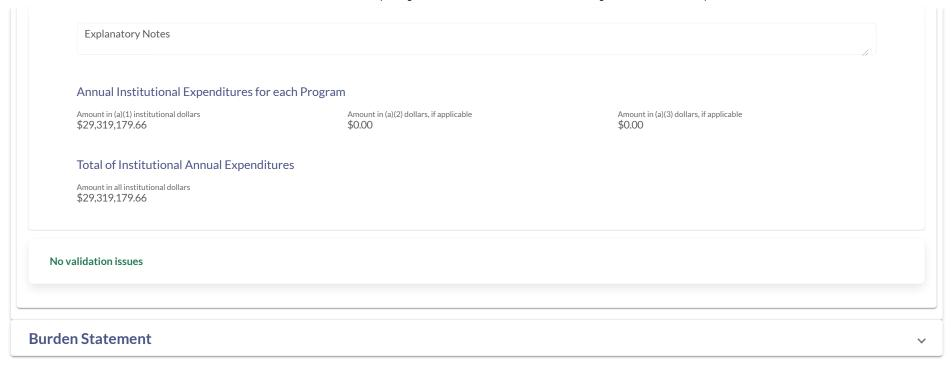
https://covid-relief-data.ed.gov/collection/form/heer/030160782/2022/institutional-expenditures

operations.

ESF - ESF Reporting - HEER - 030160782 - Year Three - Page 12 - Institutional Expenditures

kmount in (a)(1) institutional dollars 5 0.00	Amount in (a)(2) dollars, if applicable \$0.00	Amount in (a)(3) dollars, if applicable \$ 0.00
Explanatory Notes		
ALN 84.425J; T84.425K; 84.425L; 84.425M). Sp	17-103), signed into law by President Biden on March 15, 2022, expanded to ecifically, IHEs that received HEERF (a)(2) grant funds now may expend then before commencing any renovations, construction, or real property projects su	the allowable uses of funds for IHEs that received funds under the HEERF (a)(2) programs m on the acquisition of real property, renovations, or construction related to preventing, upported by HEERF (a)(2) grant funds, grantees must receive approval for the project from the
mount in (a)(2) dollars, if applicable 0.00		
	ional instructional equipment and supplies (such as la lies during a single class period and to provide time fo	aboratory equipment or computers) to reduce the number of or disinfection between uses.
mount in (a)(1) institutional dollars 0.00	Amount in (a)(2) dollars, if applicable $$0.00$	Amount in (a)(3) dollars, if applicable $$0.00$
Explanatory Notes	r in online instruction; or naving additional funds to st	taff who are providing training in addition to their regular job
esponsibilities.	, monime instruction, or paying additional rands to st	tan who are providing training maddition to their regular job
nount in (a)(1) institutional dollars 6,968.68	Amount in (a)(2) dollars, if applicable $\$0.00$	Amount in (a)(3) dollars, if applicable \$ 0.00
Explanatory Notes		
urchasing, leasing, or renting addit etworks to parking lots or public sp		ning, or upgrading campus wi-fi access or extending open
mount in (a)(1) institutional dollars 122,393.75	Amount in (a)(2) dollars, if applicable $$0.00$	Amount in (a)(3) dollars, if applicable $$0.00$
Explanatory Notes		

Amount in (a)(1) institutional dollars \$ 126,575.04	Amount in (a)(2) dollars, if applicable $\$0.00$	Amount in (a)(3) dollars, if applicable \$ 0.00	
Explanatory Notes			
	al aid applicants about the opportunity to receive a fi nt, or other circumstances, described in section 479A	nancial aid adjustment due to the recent unemployme of the Higher Education Act of 1965.	ent of a
amount in (a)(1) institutional dollars 0.000	Amount in (a)(2) dollars, if applicable $\$ 0.00$	Amount in (a)(3) dollars, if applicable $$0.00$	
Explanatory Notes			
Please see the Department's HEERF Lost Revenue FAQ Amount in (a)(1) institutional dollars	Os (March 19, 2021) for more information regarding what may be appropri Amount in (a)(2) dollars, if applicable	Amount in (a)(3) dollars, if applicable	
Please see the Department's HEERF Lost Revenue FAQ Amount in (a)(1) institutional dollars	s (March 19, 2021) for more information regarding what may be appropri		
Please see the Department's HEERF Lost Revenue FAQ amount in (a)(1) institutional dollars	Os (March 19, 2021) for more information regarding what may be appropri Amount in (a)(2) dollars, if applicable	Amount in (a)(3) dollars, if applicable	
Please see the Department's HEERF Lost Revenue FAQ Amount in (a)(1) institutional dollars 5 19,417,332.19 Explanatory Notes	Os (March 19, 2021) for more information regarding what may be appropri Amount in (a)(2) dollars, if applicable \$ 0.00	Amount in (a)(3) dollars, if applicable	
Please see the Department's HEERF Lost Revenue FAQ Amount in (a)(1) institutional dollars 5 19,417,332.19 Explanatory Notes Other Uses of (a)(1) Institutional Porti	Os (March 19, 2021) for more information regarding what may be appropri Amount in (a)(2) dollars, if applicable \$ 0.00	Amount in (a)(3) dollars, if applicable	
Please see the Department's HEERF Lost Revenue FAQ Amount in (a)(1) institutional dollars \$ 19,417,332.19 Explanatory Notes Other Uses of (a)(1) Institutional Porti Amount in (a)(1) institutional dollars \$ 9,131,907.85 Explanatory Notes	Amount in (a)(2) dollars, if applicable \$0.00 Son funds.	Amount in (a)(3) dollars, if applicable	ogy for
Amount in (a)(1) institutional dollars \$ 19,417,332.19 Explanatory Notes Other Uses of (a)(1) Institutional Porti Amount in (a)(1) institutional dollars \$ 9,131,907.85 Explanatory Notes The above amount includes a payroll incer	Amount in (a)(2) dollars, if applicable \$0.00 Son funds. The for employee retention and continued teamwork and corelated to COVID-19.	Amount in (a)(3) dollars, if applicable \$ 0.00	ogy for

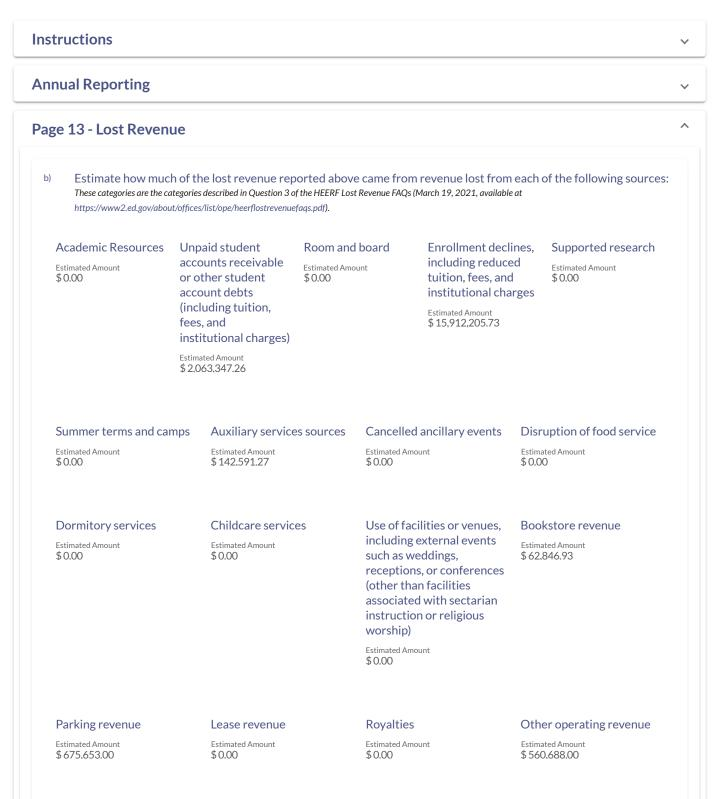


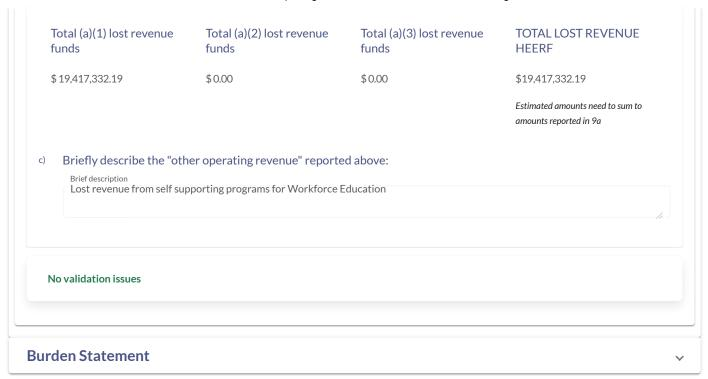


ESF / ESF Reporting / HEER - 030160782 - Year Three - Page 13 - Lost Revenue

HEER

Recipient Reporting Data Collection - Year Three



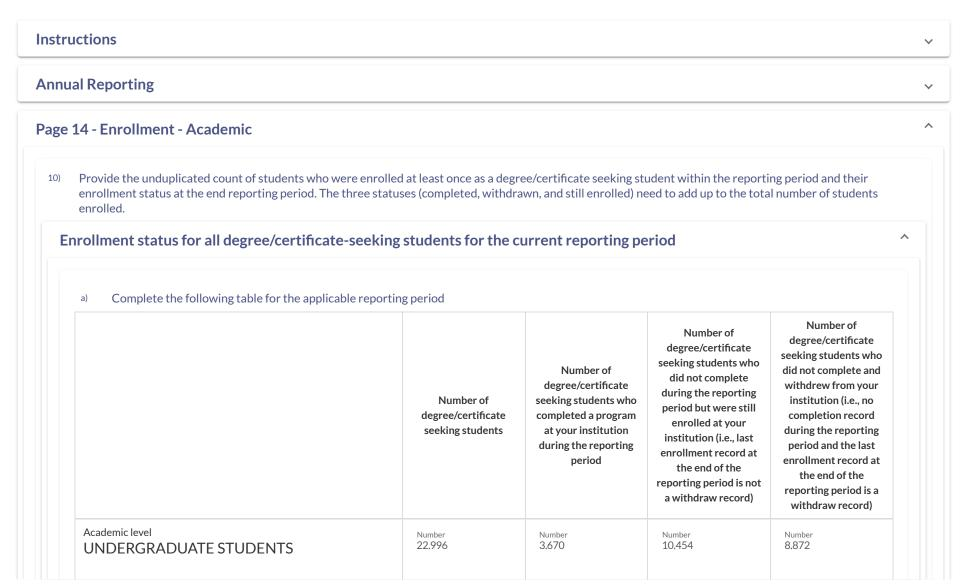




ESF / ESF Reporting / HEER - 030160782 - Year Three - Page 14 - Enrollment - Academic

HEER

Recipient Reporting Data Collection - Year Three



For students in both undergraduate and graduate categories, classify as a graduate student				
Academic level GRADUATE STUDENTS For students in both undergraduate and graduate categories, classify as a graduate student	Number O	Number O	Number O	Number O
Pell grant status (undergraduates only) PELL GRANT RECIPIENTS Designate the student as a Pell grant recipient if the student was a Pell grant recipient at any time within the applicable reporting period	Number 12,032	Number 1,373	Number 6,582	Number 4,077
Pell grant status (undergraduates only) NON-PELL GRANT RECIPIENTS Designate the student as a Pell grant recipient if the student was a Pell grant recipient at any time within the applicable reporting period	Number 10,964	Number 2,297	Number 3,872	Number 4,795
Enrollment intensity PART-TIME For students who had multiple enrollment intensities, classify as full-time	Number 14,389	Number 2,668	Number 5,257	Number 6,464
Enrollment intensity FULL-TIME For students who had multiple enrollment intensities, classify as full-time	Number 8,607	Number 1,002	Number 5,197	Number 2,408
lidation issues				

ED.gov

Burden Statement

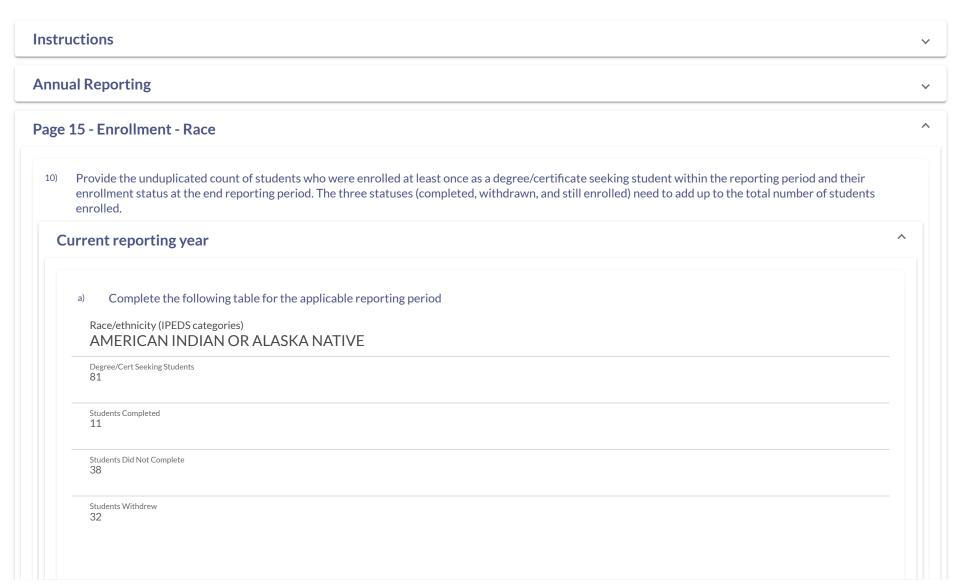


ESF / ESF Reporting / HEER - 030160782 - Year Three - Page 15 - Enrollment - Race

HEER

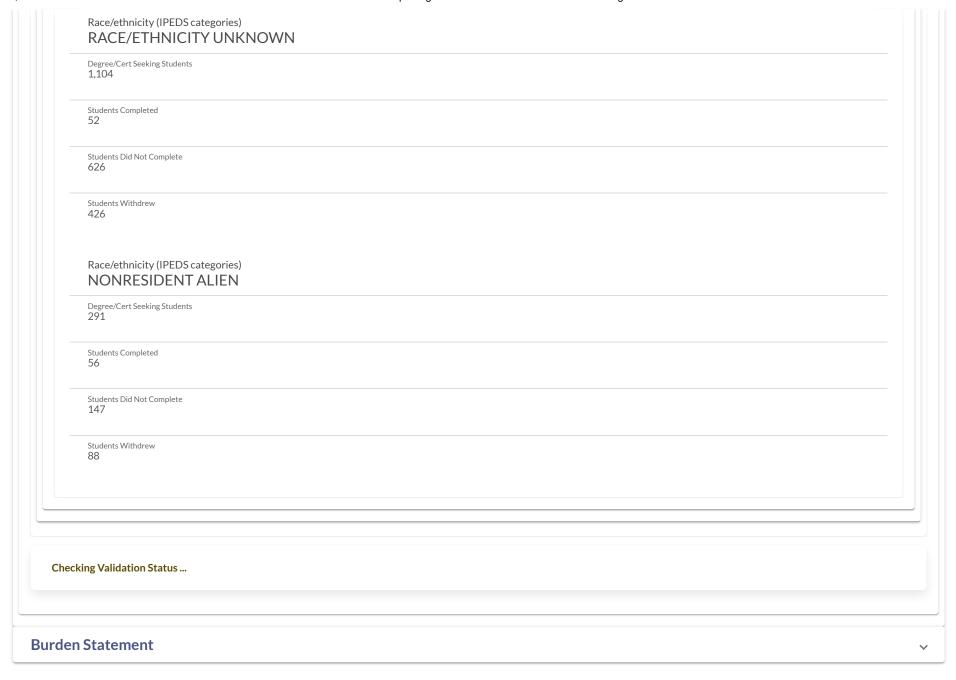
Submitted

Recipient Reporting Data Collection - Year Three



ASIAN
Degree/Cert Seeking Students
Students Completed 23
Students Did Not Complete 58
Students Withdrew 51
Race/ethnicity (IPEDS categories) BLACK OR AFRICAN AMERICAN
Degree/Cert Seeking Students 409
Students Completed 53
Students Did Not Complete 148
Students Withdrew 208
Race/ethnicity (IPEDS categories) HISPANIC/LATINO
Degree/Cert Seeking Students 19,609
Students Completed 3,249
Students Did Not Complete 8,891
Students Withdrew 7,469

Race/ethnicity (IPEDS categories) NATIVE HAWAIIAN OR OTHER PACIFIC ISLANDER	
Degree/Cert Seeking Students 15	
Students Completed 3	
Students Did Not Complete 4	
Students Withdrew 8	
Race/ethnicity (IPEDS categories) WHITE	
Degree/Cert Seeking Students 1,296	
Students Completed 209	
Students Did Not Complete 524	
Students Withdrew 563	
Race/ethnicity (IPEDS categories) TWO OR MORE RACES	
Degree/Cert Seeking Students 59	
Students Completed 14	
Students Did Not Complete 18	
Students Withdrew 27	





ESF / ESF Reporting / HEER - 030160782 - Year Three - Page 16 - Enrollment - Gender/Age

HEER Recipient Reporting Data Collection - Year Three

Submitted: fflore63@epcc.edu - 3/21/2023, 4:49:50 PM

Instructions **Annual Reporting** Page 16 - Enrollment - Gender/Age Provide the unduplicated count of students who were enrolled at least once as a degree/certificate seeking student within the reporting period and their enrollment status at the end reporting period. The three statuses (completed, withdrawn, and still enrolled) need to add up to the total number of students enrolled. \wedge **Current reporting year** Complete the following table for the applicable reporting period Gender (IPEDS categories) WOMEN Number of degree/certificate seeking students Degree/Cert Seeking Students 13,309 Number of degree/certificate seeking students who completed a program at your institution Students Completed 2.383 Number of degree/certificate seeking students who did not complete but were still enrolled at your institution (i.e., last enrollment record at the end of the reporting period is not a withdraw record) Students Did Not Complete 5.971

Number of degree/certificate seeking students who did not complete and withdrew from your institution (i.e., no completion record and the last enrollment record at the end of the reporting period is a withdraw record)

Students Withdrew 4,955

Gender (IPEDS categories)

MEN

Number of degree/certificate seeking students

Degree/Cert Seeking Students 9,687

Number of degree/certificate seeking students who completed a program at your institution

Students Completed 1.287

Number of degree/certificate seeking students who did not complete but were still enrolled at your institution (i.e., last enrollment record at the end of the reporting period is not a withdraw record)

Students Did Not Complete 4,483

Number of degree/certificate seeking students who did not complete and withdrew from your institution (i.e., no completion record and the last enrollment record at the end of the reporting period is a withdraw record)

 $\begin{array}{l} \text{Students Withdrew} \\ 3{,}917 \end{array}$

Age (IPEDS categories)

AGES 25 AND OLDER

Number of degree/certificate seeking students

Degree/Cert Seeking Students 7,144

Number of degree/certificate seeking students who completed a program at your institution

Students Completed 1.877

Number of degree/certificate seeking students who did not complete but were still enrolled at your institution (i.e., last enrollment record at the end of the reporting period is not a withdraw record)

Students Did Not Complete 2,392

Number of degree/certificate seeking students who did not complete and withdrew from your institution (i.e., no completion record and the last enrollment record at the end of the reporting period is a withdraw record)

Students Withdrew 2.875

Age (IPEDS categories)

AGES 24 AND YOUNGER

Number of degree/certificate seeking students

Degree/Cert Seeking Students 15.852

Number of degree/certificate seeking students who completed a program at your institution

Students Completed 1.793

Number of degree/certificate seeking students who did not complete but were still enrolled at your institution (i.e., last enrollment record at the end of the reporting period is not a withdraw record)

Students Did Not Complete 8.062

Number of degree/certificate seeking students who did not complete and withdrew from your institution (i.e., no completion record and the last enrollment record at the end of the reporting period is a withdraw record)

Students Withdrew 5,997

Age (IPEDS categories)

AGE NOT AVAILABLE IN ADMINISTRATIVE RECORDS (E.G., IPEDS, FAFSA, ETC.)

Number of degree/certificate seeking students

Degree/Cert Seeking Students

0

Number of degree/certificate seeking students who completed a program at your institution

Students Completed

0

Number of degree/certificate seeking students who did not complete but were still enrolled at your institution (i.e., last enrollment record at the end of the reporting period is not a withdraw record)

Students Did Not Complete

Number of degree/certificate seeking students who did not complete and withdrew from your institution (i.e., no completion record and the last enrollment record at the end of the reporting period is a withdraw record)

Students Withdrew

No validation issues

Website Policies | API Documentation | Glossary | About the Data | Grantee Help | Data Download

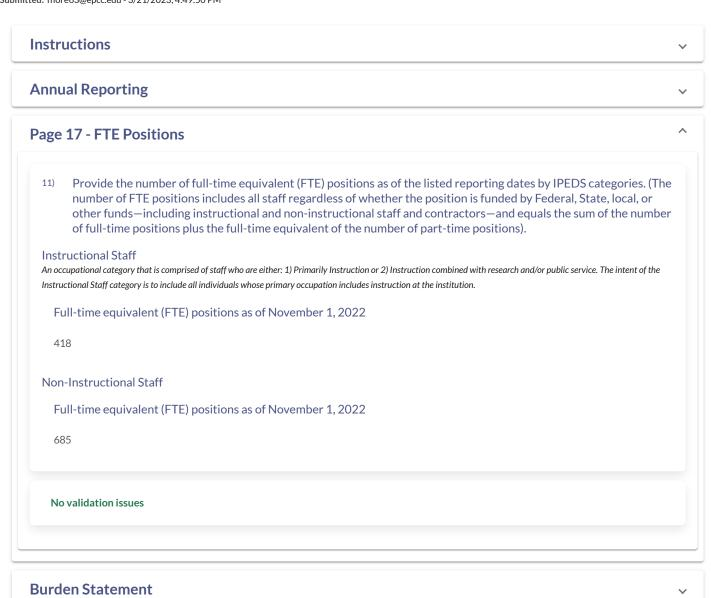


ESF / ESF Reporting / HEER - 030160782 - Year Three - Page 17 - FTE Positions

HEER

Recipient Reporting Data Collection - Year Three

Submitted: fflore63@epcc.edu - 3/21/2023, 4:49:50 PM



Website Policies | API Documentation | Glossary | About the Data | Grantee Help | Data Download

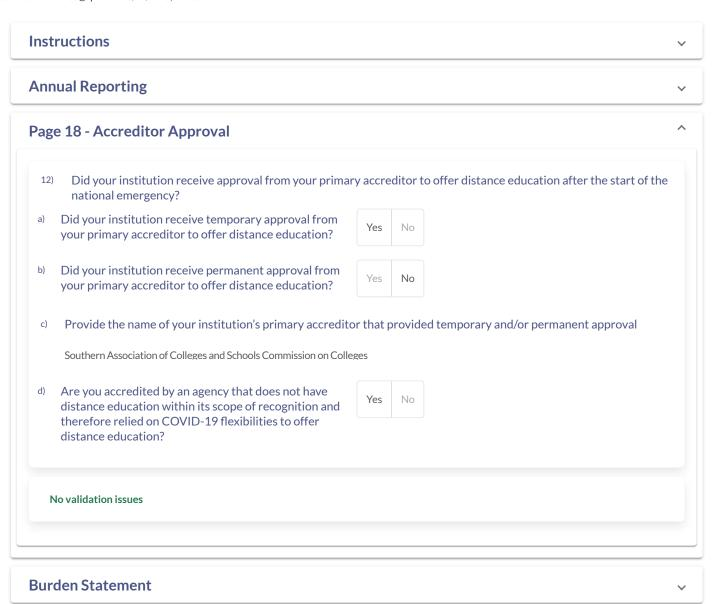


ESF / ESF Reporting / HEER - 030160782 - Year Three - Page 18 - Accreditor Approval

HEER

Recipient Reporting Data Collection - Year Three

Submitted: fflore63@epcc.edu - 3/21/2023, 4:49:50 PM



Website Policies | API Documentation | Glossary | About the Data | Grantee Help | Data Download